→ Series 9040

















■ MATERIAL





■ SPECIFICATION



1/2" - 2"







Inlet pressure: up to 16 bar / 25 bar Outlet pressure: 0,5 - 12 bar

■ SUITABLE FOR

Potable water cold up to 40°C

Potable hot water up to 85°C

■ EXAMPLES OF USE

Protection of water supply systems in single-family homes, apartment buildings, commercial and industrial buildings or machines against excessive supply pressure. Usage of pressure reducing valves when a constant supply pressure is required in the system.

- Protection against overpressure
- Increase of comfort and reduction of water consumption
- Drinking water supply systems
- Service water supply in industrial and building services engineering
- Machines / plants connected to the drinking water network
- Irrigation technology / Cattle fattening

■ FEATURES

- First class flow rate and pressure control
- Filter screen with 160µm mesh protection of the system with easy cleaning and contamination detection with clear filter cup
- Housing made of high-quality stainless steel V4A
- High-quality plastic from medical technology sector
- Adjustment scale visible from two angles for adjustment without pressure gauge / operating pressure

■ APPROVALS

DIN-DVGW type test approval (up to 80°C)

Type approval ACS

Type approval PZH

TR ZU 032/2013 - TR ZU 010/2011

WRAS

Type approval SVGW

Type approval ÜA (R-15.2.4-21-17231 Land Salzburg)

FDA | All materials in contact with media are FDA conform

Noise protection class P-IX 7444/I for DN15,20 and 25, P-IX 7445/II for DN32 $\,$

Requirements

DIN EN 1567
DIN 4109
UBA BWGL for metallic materials

DVGW W270 Elastomere guideline KTW guideline

Classification society

American Bureau of Shipping ABS
Registro Italiano Navale RINA

■ MATERIALS

Component	Material	DIN EN
Body	Stainless steel	1.4408
Valve insert	Plastic Stainless steel Elastomere	PPSU 1.4404 EPDM
Filter cup	Plastic or Stainless steel	PA
Filter screen	Plastic Stainless steel	POM 1.4401
Spring housing	Plastic	PA Glass fibre reinforced
O-rings	Elastomere	EPDM
Plugd	Plastic	PA Glass fibre reinforced



Serie	9000	VALVE	VERSION

m with diaphragm	High-quality, heat-resistant moulded elastomere, fabric-reinforced diaphragm.
------------------	---

■ MEDIUM

F	liquid	for drinking water. Not suitable for steam. Other medium on request.	
---	--------	--	--

■ TYPE OF LIFTING MECHANISM

0 without lifting device	
---------------------------------	--

■ OUTLET PRESSURE RANGES

SP Standard version		Inlet pressure: up to 16 bar / 25 bar	Outlet pressure: from 1,5 to 7 bar
HP	High-pressure version	Inlet pressure: up to 16 bar / 25 bar	Outlet pressure: from 3 to 12 bar
LP	Low-pressure version	Inlet pressure: up to 16 bar / 25 bar	Outlet pressure: from 0,5 to 3 bar

■ AVAILABLE NOMINAL DIAMETERS AND CONNECTION SIZES

Nominal diameter DN	minal diameter DN 15		25	32	40	50
Inlet 1/2" (15)		3/4" (20)	1" (25)	1 1/4" (32)	1 1/2" (40)	2" (50)
Outlet	1/2" (15)	3/4" (20)	1" (25)	1 1/4" (32)	1 1/2" (40)	2" (50)

■ TYPE OF CONNECTION INLET / OUTLET THREADED CONNECTIONS

BSP-Tm / BSP-Tm	Standard threaded male connection	Male thread BSP-T / Male thread BSP-T	DIN EN 10226 / DIN EN 10226
Threaded connection hose nozzle	on request	according to customer configuration	
Bulkhead fitting with push-in connection	on request	according to customer configuration	

■ NOMINAL PRESSURE RATING PN

PN16	nominal pressure rating PN16, maximum inlet pressure 16 bar	version with filter cup made of plastic	operating temperature 40°C
PN25	nominal pressure rating PN25, maximum inlet pressure 25 bar	version with filter cup made of stainless steel	operating temperature 85°C

■ SEALS

S		
---	--	--

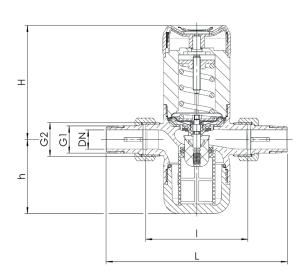


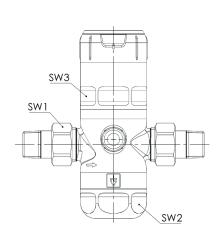
Series 9040 ■ NOMINAL DIAMETERS, CONNECTIONS, INSTALLATION DIMENSIONS

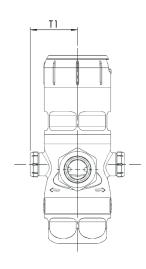
Series 9040: Connection, installation dimensions, ranges of adjustment							
Nominal diameter	DN	15	20	25	32	40	50
Threaded nozzle connection DIN EN 10226-1	G1	R 1/2"	R 3/4"	R 1"	R 1 1/4"	R 1 1/2"	R 2"
Connection body DIN ISO 228-1	G2	G 3/4"	G 1"	G 1 1/4"	G 1 1/2"	G 2"	G 2 1/2"
Inlet pressure filter cup made of plastic	bar	max. 16					
Inlet pressure filter cup made of stainless steel	bar	max. 25					
Operating temperature filter cup made of plastic	°C	40	40	40	40	40	40
Operating temperature filter cup made of stainless steel	°C	85	85	85	85	85	85
Outlet pressure range SP / presetting 3 bar	bar	1,5 - 7	1,5 - 7	1,5 - 7	1,5 - 7	1,5 - 7	1,5 - 7
Outlet pressure range HP / presetting 5 bar	bar	3 - 12	3 - 12	3 - 12	3 - 12	3 - 12	3 - 12
Outlet pressure range LP / presetting 1 bar	bar	0,5 - 3	0,5 - 3	0,5 - 3	0,5 - 3	0,5 - 3	0,5 - 3
Installation dimensions in mm	L	136	152	170	191	220	254
	- 1	80	90	100	105	130	140
	Н	89	89	111	111	151	151
	h	58	58	64	64	94	94
	T1	37	37	46	46	50	50
	SW1	30	37	46	52	65	80
	SW2	46	46	66	66	75	75
	SW3	46	46	65	65	75	75
	G3	1/4" axial					
Weight	kg	0,8	0,9	1,7	1,9	3,9	4,5
Coefficient of flow Kvs	m³/h	3,4	4,4	9,3	10,5	19,5	20,5

Installation dimensions without threaded connection like series 681 and D06F.

■ MAIN DIMENSIONS, INSTALLATION DIMENSIONS







Series 9040 ■ INDIVIDUAL SELECTION / VALVE CONFIGURATION Lifting **Options** Seal Quantity **Series** Valve version Medium Outlet **Nominal** PN **Connection type Connection size** diameter DN device pressure range Inlet Outlet Inlet Outlet BSP-T m 9040 m F 0 SP 20 BSP-T m 20 20 **PN16** S111 **EPDM** 8 9040 F 0 m SP 15 BSP-T m BSP-T m 15 15 PN16 **EPDM** 9040 F 0 m 0 9040 m F ■ PROPERTIES **S20** Supply without threaded connections ■ CERTIFICATES / APPROVALS C01 Factory certificate acc. DIN EN 10204 2.2 (WKZ 2.2) **C02** Test certificate acc. DIN EN 10204 3.1 (WPZ 3.1) C03 Material test certificate acc. DIN EN 10204 3.1 (MPZ 3.1) (pressure retaining part) ■ ADMISSIONS / ACCREDITATIONS EC Type examination acc. to Directive 2014/68/EU Attestation de Conformité Sanitaire, ACS type approval AA1 AB3 EAC - certificate/declaration with passport for the valve Schweizerischer Verein des Gas- and Wasserfaches -AA4 AB5 and laser marking of the valve type approval Deutscher Verein des Gas- and Wasserfaches, AB1 AK3 American Bureau of Shipping (ABS) type approval DVGW type approval Water regulations and advisory scheme AB2 AK6 Registro Italiano Navale (RINA) type approval WRAS type approval

■ ENQUIRY

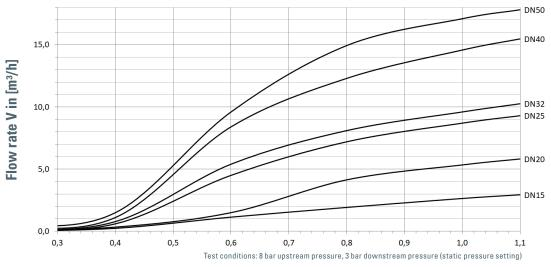
Copy and send to: order@goetze.de.



Series 9000:

Dimensioning by pressure loss on the outlet pressure side

Flow chart water



Pressure drop delta p [bar]

Dimensioning by flow velocity

For liquids:

With help of the chart you can determine the nominal diameter (DN) for a given flow volume V (m³/h). According to DVGW-guidelines (DIN 1988) a flow velocity of 2 m/s in domestic water supply systems should not be exceeded.

